

■Product Specifications

Shupatto Products	Size	Weight of the product	Volume	Capacity	Materials	Functions
Packable Bag 8L	2in / 5cm 8.3in / 21cm 2.4in / 6cm 15.4in / 39cm	50g	8L	6.6lb / 3kg	Bag / Polyester (Water repellent) Handle / Polyester	Water repellent
Packable Bag 27L	2.4in / 6cm 11in / 28cm 3.9in / 10cm 3.1in / 8cm	122g	27L	22lb / 10kg	Bag / Polyester (Water repellent) Handle / Polyester	Water repellent
Insulated Bag 20L	2.8in / 7cm 10.2in / 26cm 2.8in / 7cm 4.7in / 12cm 3.5in / 9cm	184g	20L	22lb / 10kg	Bag (Outside) / Polyester Bag (Inside) / Aluminum, Metallized Film Handle / Polyester	Water repellent Basic insulation

Made in China

■How to Fold

For Packable Bag 8L & 27L

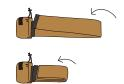
1. Hold the tapes of both ends and ...







3. Fold into half twice



4. Roll it up and store it in the attached pouch



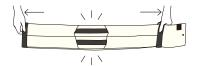


For Insulated Bag 20L


1. Hold the tapes of both ends and ...



2. Pull!



3. Fold into half three times









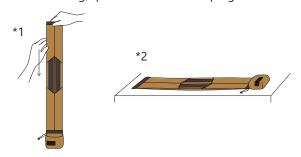
4. Close the button



■Caution for Use & Care Instructions

For Packable Bag 8L & 27L

- Do not hang this bag too long, with heavy objects in.
- This bag can be damaged when dragged and with sharp objects in.
- Some color loss on this bag may be caused when it has just begun to be used and when contacting with wet objects.
- Use this bag only for its designed purpose.
- Fold this bag down immediately after being used.
- When the pleats of this bag are not folded down well, place it flat after shaping as shown in *1 and leave it as is for a while.
- If the bag gets dirty, dip a soft cloth into a synthetic detergent (laundry detergent, soap, etc.) diluted with water, tightly wring the cloth, and then wipe the surface of the bag by tapping.
- · Laundering will remove the water repellent finish. After laundering, use a commercial water repellent spray.
- To launder, wash separately in a net (delicate wash cycle).
- Do not use chlorine bleach, fabric softner, a dryer and an electric iron on this bag. Also, avoid soak washing. After finished washing, place it flat after shaping as shown in *2 and dry it in the airy shade.



For Insulated Bag 20L

- This is a simple insulated bag; do not leave food in the bag for a long period of time. The food could spoil.
- The insulating effect varies depending on the usage conditions.
- The bag is not waterproof. Be aware that the inside and outside of the product could become wet during use.
- If moisture remains, mold could form. Dry the bag thoroughly after use.
- Do not use the bag near an open flame or in high temperatures.
- Do not hang this bag too long, with heavy objects in.
- This bag can be damaged when dragged and with sharp objects in.
- Some color loss on this bag may be caused when it has just begun to be used and when contacting with wet objects.
- Use this bag only for its designed purpose.

• Do not wash.

- If the bag gets dirty, dip a soft cloth into a diluted synthetic detergent (laundry detergent, soap, etc.), tightly wring the cloth, and then wipe the surface of the bag by tapping.
- Fold this bag down immediately after being used.
- When the pleats of this bag are not folded down well, place it flat after shaping as shown in *1 and leave it as is for a while.

